

BRIGHT IDEAS FOR BEAUTIFUL KITCHENS



WE ARE A STRONG PARTNER FOR YOUR BUSINESS. KESSEBÖHMER

E KESSEBÖHMER -



The name Kesseböhmer stands for innovative solutions and a powerful blend of design, function and quality. Today the Kesseböhmer group is still owned and managed by the current generation of the founding family.

Our core competence is in metal processing. We work with wire, flat band and tubing and our products are finished in our in-house electroplating and powder-coating facilities. Strong customer orientation has helped us to achieve and maintain our position as the leading supplier of functional fittings for kitchen units.

We supply elegant, high quality solutions for brilliantly organised kitchen storage. Our solutions help end users to make best use of available space and to streamline work processes. These benefits are strong selling points for kitchens. In addition, kitchen manufacturers and kitchen fitters profit from the simplified assembly and easy adjustment of our pullouts and other fittings. Many of our products are assembled without tools using snap-on connections. It saves time and ensures that the end result meets the highest standards.

Kesseböhmer has a high level of vertical integration, with all production processes in-house. We also engineer and build key elements of our production machinery and tooling. This strategy cuts development time from a new idea to a quality product:

Functions that delight. Designs that impress. Quality that sets standards.



PRODUCT SELECTION GUIDE

CABINET WIDTHS						AN- ED		TRA	Y ST	YLE							
	150 mm	200 mm	250 mm	300 mm	400 mm	450 mm	600 mm	900 mm	1000 mm	1200 mm	Handed	Unhanded	ARENA Plus Chrome	ARENA Plus Anthracite	Style Chrome	Style Anthracite	YouBoxx
Tall Units		1						1									
CONVOY Premio																	
CONVOY Lavido																	
CONVOY Centro																	
DISPENSA Swing																	
DISPENSA VVS																	
No. 15 V-X																	
TANDEM Depot (1100 mm)																	
TANDEM Depot (1700 mm)																	
TANDEM side																	
MiO Applications																	
TurnMotion II																	
CORNER STORAGE																	
LeMans II																	
LeMans II HighBoard																	
MagicCorner																	
Revo 90																	
BASE UNIT PULL-OUT																	
No.15 Bottle Pull out																	
No.15 Towel Pull out																	
COMFORT II																	
cookingAgent																	
DISPENSA Junior slim																	
PORTERO																	
WALL UNIT STORAGE																	
iMove																	

TALL CABINETS PERFECT STORAGE

On the way up. In today's kitchens, highboards are planned either as a block or as self-contained units. Often this strikingly modern unit is where you will find the technology.

CORNER CABINETS EASILY LOADED FROM THE TOP

Thanks to Kesseböhmer, corner units have taken a turn for the better. They are now firmly established as classic storage areas in a kitchen plan.

GOOD IDEAS FIT IN EVERYWHERE BASE CABINETS

To make intelligent use of the whole width of a kitchen, you need a fitting that moves the stored items out in front of the cabinet – so that you have a clear view and easy access.



MiO MY INTELLIGENT ORGANIZATION

Creating a system that is right for any size of room requires creative flexibility in planning and an innovative look – with functionality and style that is right for any area of your home, even wet rooms.

E

ACCESSORIES & SPECIALS THE ABILITY TO ORGANIZE

Creating a system that is right for any size of room requires creative flexibility in planning and an innovative look – with functionality and style that is right for any area of your home, even wet rooms.



6	Product Selection	Guide
---	-------------------	-------

- 8 Function & Operation ARENA, SoftSTOPP, SoftSTOPPplus & SoftSTOPPpro, Synchromatic, ClickFixx
- 20 Tall Cabinets Perfect storage
- 58 Corner Cabinets Easily loaded from the top
- 72 Base Cabinets Good ideas fit in everywhere
- 88 MiO My intelligent organization
- 92 Accessories & Specials Design creates order
- 114 Wardrobe Accessories Everything neat and tidy
- 128 Quality and Environment





ARENA style – FINE DESIGN AND PERFECT WORKMANSHIP

- 🖪 KESSEBÖHMER 🛛 -

People choosing a new kitchen set a high priority on attractive design – also for the interior fittings – as an important purchase criterion. This means that function and optics should blend in a homogenous whole, the interior fittings must harmonise with the overall kitchen design. Our design ARENA style design is used throughout – in larder pull-outs, and in corner, base and wall units. It combines optimal functionality and elegant optics with maximum space utilisation – thanks to the railing being attached to the outer edge of the tray.





reddot design award

ARENA plus anti-slip coating – WELCOME TO THE QUIET KITCHEN

- 🖪 KESSEBÖHMER —




Kesseböhmer developed the special ARENA plus coating which prevents pots and pans, crockery and groceries slipping and sliding when a pull-out is opened or a carousel turned. All ARENA trays are supplied with the optional anti-slip coating.









SoftSTOPP, SoftSTOPPplus & SoftSTOPPpro – GENTLE DECELERATION AND NOISELESS CLOSING

KESSEBÖHMER







SoftSTOPP, SoftSTOPPplus & SoftSTOPPpro

provide the best combination as a high-performance damping system for cabinets designed to take high loads.

The SoftSTOPP range harmonizes movement sequences.

SoftSTOPP delivers damped closing.

SoftSTOPPplus delivers damped closing plus self-closing.

SoftSTOPPpro delivers damped opening.







Your benefits in brief:

- more flexibility and ease-of-use in the kitchen
- the only larder pull-out with Synchromatic

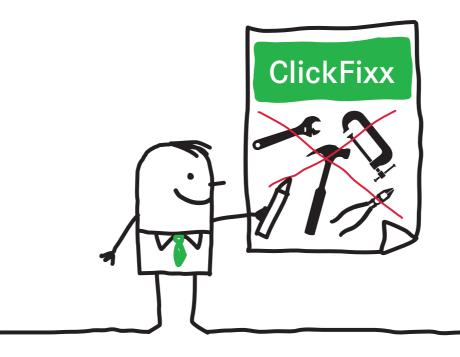


Synchromatic: THE NEW STANDARD FOR PERFECT CLOSING IN A BUSY KITCHEN

E KESSEBÖHMER –

This innovative synchronization system makes sure that the segments of the runner always automatically line up in "zero" position – regardless of whether the pull-out is opened fully or partially. Closing will always be optimal.





ClickFixx: MAKING ASSEMBLY FASTER AND SIMPLER

– 🖪 KESSEBÖHMER –

It is simple and fast. The new ClickFixx system for CONVOY, DISPENSA, LeMans II, MagicCorner, REVO 90° and FREElift cuts assembly time and guarantees a high standard. Both the front panel and the support frame connector are clipped on in a rapid, toolless process! And then all it takes is a screwdriver for gap adjustment.







ClickFixx for DISPENSA



ClickFixx for CONVOY



ClickFixx for MagicCorner



ClickFixx for LeMans II



ClickFixx for REVO 90°



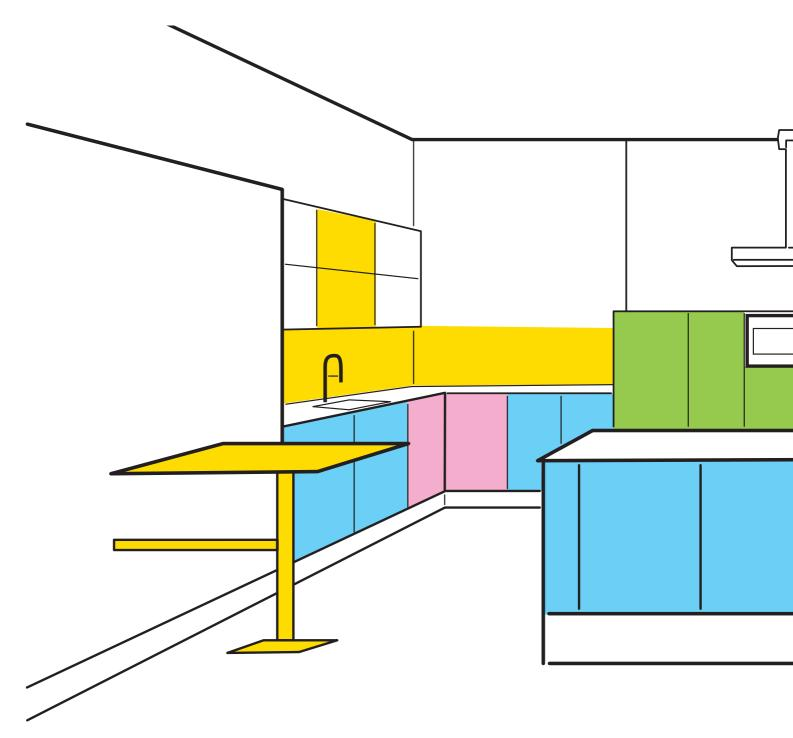
ClickFixx for FREElift



ClickFixx for DISPENSA junior III

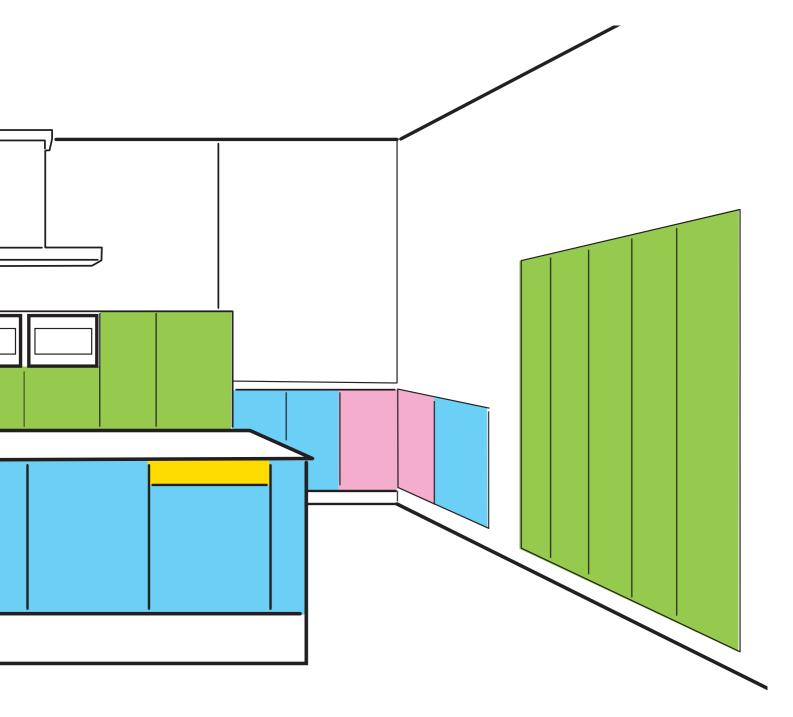


ClickFixx for No. 15



JJ KESSEBÖHNER BRADDETS Hont with the high

Quality is and will always remain the investment with the highest returns.



Clever Storage – A specialist in every cupboard. A cupboard is rarely just a cupboard – certainly not in the kitchen! Content-specific fittings, exactly matched to the contents, are the best solution: for your pots and pans, glasses and plates, and naturally your groceries! A well-organised stock of dry foods is the best recipe for planning and cooking great meals. Clever Storage is an approach which ensures that, in your kitchen, there is a place for everything – well-organised and easy to find and retrieve. It is the perfect combination of the practical and the stylish – and it saves space and time. See for yourself!

Tall CabinetsCorner CabinetsBase CabinetsAccessories & SpecialsWardrobe Accessories





JJ KESSEBÖHMER TALL CABINETS



On the way up. In today's kitchens, highboards are planned either as a block or as self-contained units. Often this strikingly modern unit is where you will find the technology focus and also the central food storage in the kitchen. Oven, steam oven and microwave can all be integrated in a highboard block, as can the food storage "mixed double" – the refrigerator and grocery cupboard.





CONVOY – MAKES DREAMS COME TRUE

- 🖪 KESSEBÖHMER –





Mixed double: FRIDGE + LARDER UNIT

KESSEBÖHMER -

The CONVOY from Kesseböhmer provides space enough to store all the groceries for a household in one centrally positioned unit with a very small footprint. A light touch moves the entire contents out in front of the unit – for a clear view from either side and very fast access. It makes kitchen work much easier, it saves time and effort and it avoids the risk of items being forgotten at the back of a cupboard.

Together the fridge + CONVOY create a complete storage centre in a contemporary fitted kitchen. Accessible 24 hours a day, 7 days a week.



fridge



CONVOY Lavido WILL WIN HEARTS WITH STRAIGHTFORWARD AND OPEN APPROACH

KESSEBÖHMER

The **CONVOY Lavido** makes a great impression. CONVOY Lavido is a storage system "made for life" because of its multiple uses – in contemporary kitchens, in living and dining rooms and as a key element in a home office.


What is so special about the CONVOY Lavido? CONVOY Lavido is not attached to the front panel, so that it is perfect for many different designs and applications, for example, behind sliding doors. Not only are all the contents in clear view, they are virtually "presented" to the user. Discover the many beautiful and practical details. Be inspired!



24 📕 25

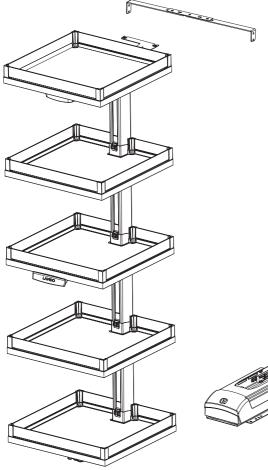








CONVOY LAVIDO





CONVOY Lavido Set

Set consisting of:

Part 1 Frame

Inside cabinet width (mm)	Cabinet width (mm)	Colour gallery/bottom	Art. No.
412	450	Chrome/Ice White Anthracite/Anthracite	280643 0005 280646 9846
562	600	Chrome/Ice White Anthracite/Anthracite	280644 0005 280647 9846

Inside cabinet height ≥2,000 mm

Part 2

Tray set

5 shelves, 5 accessory boxes, 1 stabilisation bar, 1 handle, 1 support angle

Part 3

eTouch (optional)

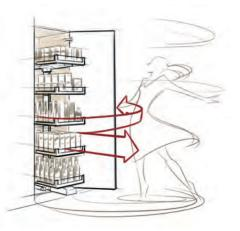
Runner with premounted SoftSTOPPpro **Your Benefit:** Storage solution for different front options and applications Can be combined with sliding doors, etc. Access and transparency from

three sides

CONVOY Lavido is a versatile solution in many situations, apart from the kitchen.



002401 7930



Ultra-smooth action. "It responds to the lightest touch!"



CONVOY Premio: EVERYTHING IN EASY REACH

- 🖪 KESSEBÖHMER -



Extremely flexible and very good looking.

The CONVOY Premio highlights the versatility of the whole CONVOY family. The CONVOY Premio moves independently of the front panel, so that it combines perfectly with different cabinet concepts – behind sliding doors, for example.

This tall pull-out is an elegant storage solution not only for contemporary kitchens, but for wider use, for example, in dining rooms or offices. A number of intelligent details make it a high-end technical product.





reddot design award







Your Benefit:

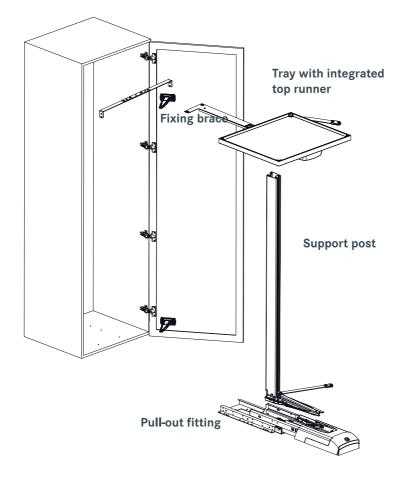
- Larder unit full-extension pull-out incl. door follower
- Opening the door pulls the fitting automatically out of the unit
- With the door open, users have instant access to all contents from 3 sides
- Only one gentle pull to move all the contents out in front
- Very easy action with damped

Function:





CONVOY PREMIO



CONVOY Premio Set

Set consisting of:

Part 1 Frame (allignment left or right)

Inside cabinet	Cabinet	Colour	Art. No.
width (mm)	width (mm)	gallery/bottom	
562 Left allignment Right allignment	600	Chrome/Ice White	280641 0005 280642 0005

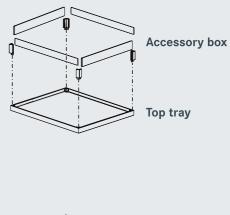
Inside cabinet height ≥2,000 mm

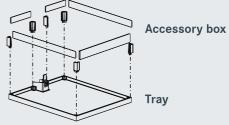
Part 2

Tray set

5 shelves, 5 accessory boxes, 1 follower, 1 support angle, 1 connection rod, 2 front connectors

Part 3 Runner with premounted SoftSTOPPpro







eTouch (optional)

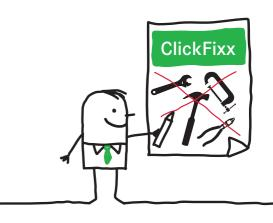
084247 7930



DISPENSA 90° – STORAGE FOR EASY ACCESS

KESSEBÖHMER

Each tray or basket can be individually hung at a height to suit the contents, making DISPENSA 90° a flexible solution providing a lot of storage with a very small footprint. The entire height and width of the unit can be fully utilised. It makes best use of available space, and supports good organisation and fast access. All the contents, even on the topmost shelf, are in clear view – from either side!

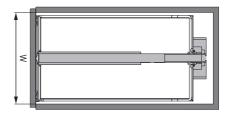


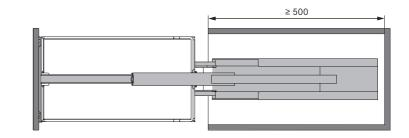


Your Benefit:

- The pull-out larder unit: Successful on the market for over 30 years
- ClickFixx toolless assembly and simple adjustment: Up to 70 % faster assembly!
- Patented Synchromatic system: Reliable function – guaranteed!
- Transparent tray sides: Fast and easy access to contents – clear visibility from top to oobbottom.
- Set components complete with runner, frame, front strips, front brackets

DISPENSA – the classic storage unit







Youbo _x x Set 1	set no.	
ice white	005273 9966	

Set consists of 2 boxes (1.0 L).1 box (2.1 L), 2 boxes (2.0 L), 1 slotted knife block, 2 lids and 2 traverse rails

Lid and divider elements white.

Youbo _X x Set 3	set no.	
ice white	005275 9966	

Set consists of 2 boxes (1.0 L), 2 boxes (2.1 L), 2 lids, 1 divider (large) and 2 traverse rails.

Lid and divider elements white.

Youbo _x x Set 5	set no.	
ice white	005277 9966	

Set consists of 1 chopping board holder, 2 boxes (1.0 L,) 1 box (2.1 L), 2 boxes (2.0 L), 1 slotted knife block, 2 lids and 2 traverse rails.

Lid and divider elements white.







DISPENSA 90° VVS

Set consisting of:

Part 1 Frame

Inside cabinet width (mm)	Cabinet width (mm)	Colour gallery/bottom	Art. No.
260	300	Chrome/Ice White Anthracite/Anthracite	260062 0005 260067 9846
360	400	Chrome/Ice White Anthracite/Anthracite	260063 0005 260068 9846

Inside cabinet height \geq 1,900 mm

Part 2 Tray set ARENA style 5 shelves

Part 3 Runner

with premounted SoftSTOPPplus and SoftSTOPPpro

eTouch (optional)

084247 7930

Utility Tray	Dimensions (mm)	Art. No.
	BxDxH 465 x 85 x 33,5	
	Space: 462 x 79	
Utility Tray Anthracite Utility Tray Ice white		235227 9846 235227 9966







No.15 DISPENSA: SLIM UNIT WITH PRACTICAL FUNCTIONALITY

- 🖪 KESSEBÖHMER —



In some kitchen layouts, it's practical to have pull-out functionality even in very narrow highboards.

The DISPENSA V-x part extension with SoftSTOPPplus is a good basis for a larder unit function for 150 mm wide units.

No.15 DISPENSA

Set consisting of:

Part 1 Frame

Inside cabinet width (mm)		Colour gallery/bottom	Art. No.
112	150	Chrome/Ice White	260064 0005

Inside cabinet height ≥1,900

Part 2 Front Bracket DISPENSA 150 mm


Part 3 Tray set ARENA style 5 shelves

Part 4 Runner with premounted SoftSTOPPplus

Part 5 Divider ARENA style for 150 mm tray 10 pcs







WITH ANY AUTOMATED PROCESS, SAFETY IS OF PARAMOUNT IMPORTANCE

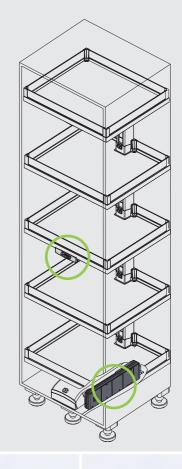
KESSEBÖHMER –

There*s no risk of a collision with the front of a second wall or base unit installed at right angles to the first, because the sensors communicate wirelessly with each other.

The fact that the eTouch system needs no reaction gap between the front panel and the carcase helps to simplify kitchen planning, for example, when highboards with different functionality stand side-by-side. eTouch works perfectly with units fitted with seals.







Product code

eTouch for CONVOY Lavido

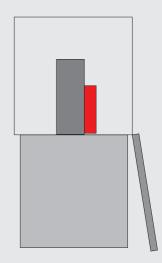
Suitable for all CONVOY Lavido cabinet widths – can be retrofitted! Set (consisting of handle and motor)

Colour code: Grey 7930

	With GB/UK plug	002401 7930
d!		
or)		



Assembly	Glue in place
Power supply	Battery CR 2032 3V (supplied)
Motor	
Mains connection	Euro 8 as per EN 60320/C8; 1.5 m cable Black
Voltage	110-240 V AC, 50/60 Hz, ≥ 2 A
Rated power	60 Watt
Standby power	<1 Watt
Dimensions	388 x 48 x 100 mm (L x B X H)
Weight	1.2 kg
Max. pull-out weight	120 kg
Housing colour	Grey (7930)
Product compatibility	CONVOY Lavido with SoftSTOPPpro and
	SoftSTOPPplus
Assembly materials (supplied)	3 wood screws 4.5 x 100
Motor position	Beside and to right of the runner
Electrically assisted	Full opening and closing





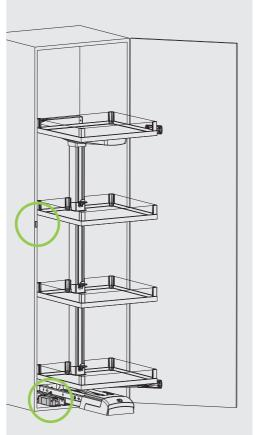


Assembly with predrilled cuphole so that front sensor is perfectly integrated into the carcaset.

Opening gap 44 mm







eTouch+ for CONVOY Premio Suitable for cabinet widths from 300 mm can be retrofitted! Set (consisting of motor, front sensor and adapter for front sensor assembly)

Product code With EU-DIN plug With GB/UK plug With US/JP plug With AUS plug

002440 7001 002441 7001 002442 7001 002443 7001



Colour code: Grey 7001

Identical to eTouch+ set for DISPENSA VVS-x

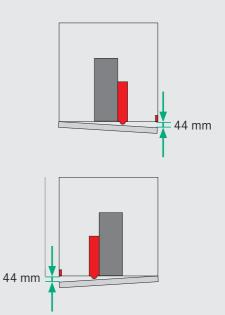
Assembly front sensor

Predrilled cuphole / insert (assembly aid for predrilled cuphole included)
Screw in place / insert (3 pieces of wood screws
3.5 x 12 included)
Battery CR 2032 3V (supplied)
Hollow plug 2.5/5.5 mm; 1.5 m cable Black
24 VDC, ≥ 1,5 A
30 Watt
0.5 Watt
157 x 45 x 47 mm (BxDxH)
0.2 kg
CONVOY Premio: 120 kg
Grey (7001)
CONVOY Premio with SoftSTOPPpro and
SoftSTOPPplus

3 wood screws 4 x 16

Opening gap 44 mm

CONVOY Premio: opposite hinge side



Assembly materials (supplied)

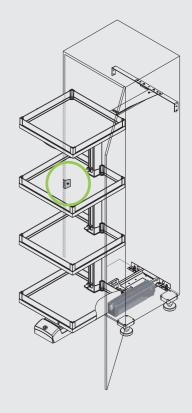
Motor position Electrically assisted





Install using adapter to take the sensor. Ideal for fronts with grip recesses





Product code

eTouch für CONVOY Premio

Electrically assisted: full opening and closing for all cabinet widths - can be retrofitted! Set (consisting of motor, front sensor and adapter for front sensor assembly). Identical to set for DISPENSA
 With EU-DIN plug
 084246 7930

 With GB/UK plug
 084247 7930

 With US/JP plug
 084248 7930

 With AUS plug
 084249 7930

Contraction of the second seco

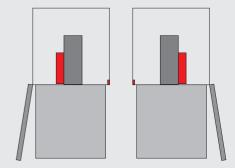
Colour code: Grey 7930

Assembly front sensor

Without adapter	Predrilled cuphole / insert (assembly aid supplied)
With adapter	Screw in place / insert
Power supply	Battery CR 2032 3V (supplied)

Motor

Mains connection	Euro 8 as per EN 60320/C8; 1.5 m cable Black
Voltage	110-240 V AC, 50/60 Hz, ≥ 2 A
Rated power	60 Watt
Standby power	<4 Watt
Dimensions	333 x 68 x 77 mm (BxDxH)
Weight	1.6 kg
Max. pull-out weight	CONVOY Premio: 120 kg
Housing colour	Grey (7930)
Product compatibility	CONVOY Premio with SoftSTOPPpro and
	SoftSTOPPplus
Assembly materials (supplied)	4 wood screws 4.5 x 75,
	assembly aid
Motor position	CONVOY Premio: hinge side
Electrically assisted	Opening





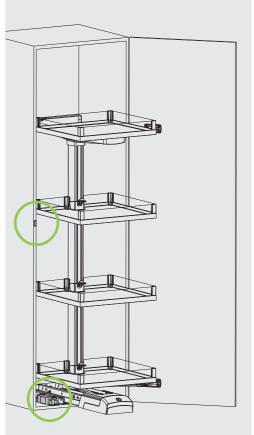


Assembly with predrilled cuphole so that front sensor is perfectly integrated into the carcaset.

Opening gap 44 mm







eTouch+ for CONVOY Premio Suitable for cabinet widths from 300 mm can be retrofitted! Set (consisting of motor, front sensor and adapter for front sensor assembly)

Product code With EU-DIN plug With GB/UK plug With US/JP plug With AUS plug

002440 7001 002441 7001 002442 7001 002443 7001



Colour code: Grey 7001

Identical to eTouch+ set for DISPENSA VVS-x

Assembly front sensor

Product compatibility

Motor position Electrically assisted

Assembly materials (supplied)

Without adapter	Predrilled cuphole / insert (assembly aid for predrilled cuphole included)
With adapter	Screw in place / insert (3 pieces of wood screws
·	3.5 x 12 included)
Power supply	Battery CR 2032 3V (supplied)
Motor	
Mains connection	Hollow plug 2.5/5.5 mm; 1.5 m cable Black
Voltage	24 VDC, ≥ 1,5 A
Rated power	30 Watt
Standby power	0.5 Watt
Dimensions	157 x 45 x 47 mm (BxDxH)
Weight	0.2 kg
Max. pull-out weight	CONVOY Premio: 120 kg
Housing colour	Grey (7001)

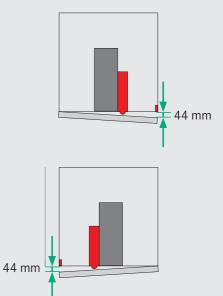
SoftSTOPPplus

3 wood screws 4 x 16

Opening gap 44 mm

CONVOY Premio with SoftSTOPPpro and

CONVOY Premio: opposite hinge side

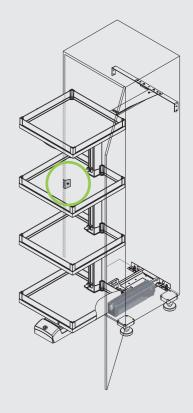






Install using adapter to take the sensor. Ideal for fronts with grip recesses





Product code

eTouch für CONVOY Premio

Electrically assisted: full opening and closing for all cabinet widths - can be retrofitted! Set (consisting of motor, front sensor and adapter for front sensor assembly). Identical to set for DISPENSA

With EU-DIN plug 084246 7930 084247 7930 With GB/UK plug With US/JP plug 084248 7930 084249 7930 With AUS plug

1. D.

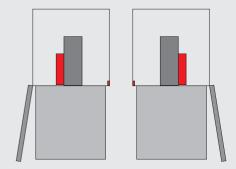
Colour code: Grey 7930

Assembly front sensor

Without adapter	Predrilled cuphole / insert (assembly aid supplied)
With adapter	Screw in place / insert
Power supply	Battery CR 2032 3V (supplied)

Motor

Mains connection	Euro 8 as per EN 60320/C8; 1.5 m cable Black
Voltage	110-240 V AC, 50/60 Hz, ≥ 2 A
Rated power	60 Watt
Standby power	<4 Watt
Dimensions	333 x 68 x 77 mm (BxDxH)
Weight	1.6 kg
Max. pull-out weight	CONVOY Premio: 120 kg
Housing colour	Grey (7930)
Product compatibility	CONVOY Premio with SoftSTOPPpro and
	SoftSTOPPplus
Assembly materials (supplied)	4 wood screws 4.5 x 75,
	assembly aid
Motor position	CONVOY Premio: hinge side
Electrically assisted	Opening





FOR KITCHENS THAT SWING INTO ACTION: DISPENSA swing!


KESSEBÖHMER

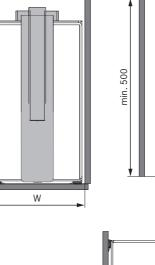


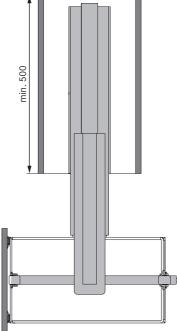
Like other DISPENSA units, DISPENSA swing has individually height adjustable baskets/trays to maximise space utilisation. Its special feature is its ability to turn on its own axis when it is fully extended.

It can be turned left or right for easy access to either side. Finding and retrieving contents is quick and easy.













Youbo _x x Set 1	set no.	
ice white	005273 9966	

Set consists of 2 boxes (1.0 L).1 box (2.1 L), 2 boxes (2.0 L), 1 slotted knife block, 2 lids and 2 traverse rails

Lid and divider elements white.

Youbo _x x Set 3	set no.
ice white	005275 9966

Set consists of 2 boxes (1.0 L), 2 boxes (2.1 L), 2 lids, 1 divider (large) and 2 traverse rails.

Lid and divider elements white.

Youbo _x x Set 5	set no.	
ice white	005277 9966	

Set consists of 1 chopping board holder, 2 boxes (1.0 L,) 1 box (2.1 L), 2 boxes (2.0 L), 1 slotted knife block, 2 lids and 2 traverse rails.

Lid and divider elements white.



DISPENSA swing

Set consisting of:

Part 1 Frame

Inside cabinet width (mm)	Cabinet width (mm)	Colour gallery/bottom	Art. No.
260	300	Chrome/Ice White Anthracite/Anthracite	260060 0005 260065 9846
360	400	Chrome/Ice White Anthracite/Anthracite	260061 0005 260066 9846

Inside cabinet height \geq 1,900 mm

Part 2 Tray set ARENA style 5 shelves

Part 3 Runner

with premounted SoftSTOPPplus and SoftSTOPPpro

Utility Tray	Dimensions (mm)	Art. No.
	BxDxH 465 x 85 x 33,5	
	Space: 462 x 79	
Utility Tray Anthracite Utility Tray Ice white		235227 9846 235227 9966





LET ME SHOW YOU MY STORES. TANDEM!

KESSEBÖHMER

Good storage fittings are designed with specific goals in mind. Of key importance are making the most of the available storage space, ensuring a clear overview and quick and easy access to all the contents.

These are goals where Kesseböhmer's TANDEM scores double.







Your Benefit:

- ■TANDEM depot supermarket shelf-type storage at home
- Split storage front + rear shelf units for a better overview and more transparency
- Emotional movement sequences: The front (door) shelf swings open with the door; The rear shelf is automatically drawn forward
- Same frame for left and right installation simplifies planning independent of cabinet height
- Mature, reliable runner system

TANDEM - the exclusive storage solution

TANDEM 4-tier

Set consisting of:

Part 1 Frame

Inside cabinet width (mm)		Colour gallery/bottom	Art. No.
412	450	Chrome/Ice White	260212 0005
562	600	Chrome/Ice White	260216 0005

Inside cabinet height ≥1,100 mm

Part 2

Tray set ARENA style 4 shelves

TANDEM 6-tier

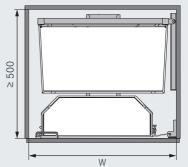
Set consisting of:

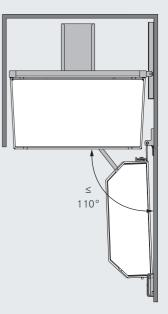
Part 1 Frame


Inside cabinet width (mm)		Colour gallery/bottom	Art. No.
412	450	Chrome/Ice White Anthracite/Anthracite	235392 0005 235833 9846
562	600	Chrome/Ice White Anthracite/Anthracite	235393 0005 235834 9846

Inside cabinet height ≥1,700 mm

Part 2 Tray set ARENA style 6 shelves







TANDEM side

MODULAR STORAGE FITTING FOR TOTAL FLEXIBILITY



TANDEM side

THE NEW TANDEM SIDE DOOR SHELF IS A KEY ELEMENT IN A NEW BUILDING BLOCK SYSTEM THAT CREATES ULTRA-FLEXIBLE STORAGE FITTINGS. A wide choice of modules and different Kesseböhmer products can be combined to create custom storage fittings from standard components. The resulting fittings will exactly match customer requirements – both in value and in functionality.

Part of the appeal of the new door shelf is the fact that it continues to use existing building blocks and products. It can be fitted on its own, paired with the existing TANDEM pull-out shelf, and/or upgraded with the customer's choice of YouBox_X sets. Trays and Youbox_Xes can be hooked on to the TANDEM frame at user-selected heights.



TANDEM side 2-tier

Set consisting of:

Frame + 2 shelves ARENA style

Inside cabinet width (mm)		Colour gallery/bottom	Art. No.
562	600	Chrome/Ice White Anthracite/Anthracite	003668 0005 003644 9846

Inside cabinet height ≥600 mm







Perfectly organized storage with the thoughtful range of box sizes and clever dividers

Door shelf with heightadjustable trays



TANDEM side 4-tier

Set consisting of:

Frame + 4 shelves ARENA style

Inside cabinet	Cabinet	Colour	
width (mm)	width (mm)	gallery/bottom	Art. No.
562	600	Chrome/Ice White Anthracite/Anthracite	003670 0005
		Antinacite/Antinacite	003040 9040

Inside cabinet height ≥1,100 mm

TANDEM side 5-tier


Set consisting of:

Frame + 5 shelves ARENA style

Inside cabinet		Colour		
width (mm)	width (mm)	gallery/bottom	Art. No.	
562	600	Chrome/Ice White Anthracite/Anthracite	003671 0005 003647 9846	
		Anthracite/Anthracite	003647 9846	

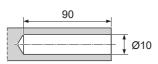
Inside cabinet height ≥1,700 mm






push-to-open (PTO) Typ I
for TANDEM side
drill-in ejector
17-23 N

Grey 7035



Product code

272072 7035





Stops on each of the four sides lock the tray temporarily in position so that items can be lifted in or out safely. TurnMotion Il trays are height adjustable so that you can position them at the height you need.TurnMotion II comes ready prepared for fast, zero-error installation.

The TurnMotion II design concept puts the highest priority on quick and easy assembly and effortless, reliable operation.

The mounting strips are simply screwed onto the carcase sides. This can be done either ahead of the carcase press or later on-site while the kitchen is being installed. The trays with the premounted support arms are then hooked securely into the mounting strips. No tools required!

PERFECTLY **TURNED OUT: TurnMotion II**

KESSEBÖHMER

With TurnMotion II , the fitting revolves effortlessly to move any side round to face you. Each tray turns individually by 360° in either direction so that the contents on all four sides move into clear view and easy reach.

This fitting is an ultra-practical solution for storage space that is above the ergonomically accessible height. It's also perfect for the often under-utilized space above integrated appliances.







TurnMotion

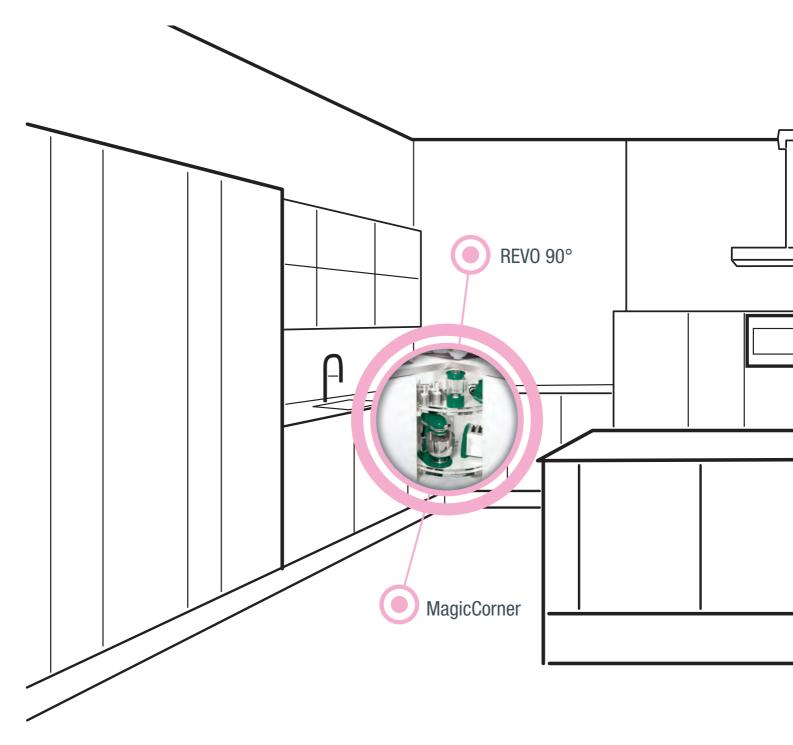
Turntable fitting for storage units, set consisting of: 2 trays with support arms 2 mounting strips incl. screws

Cabinet width (mm)	Colour gallery/bottom	Art. No.
600	Chrome/Ice White	235223 0005
600	Anthracite/Anthracite	235223 9846

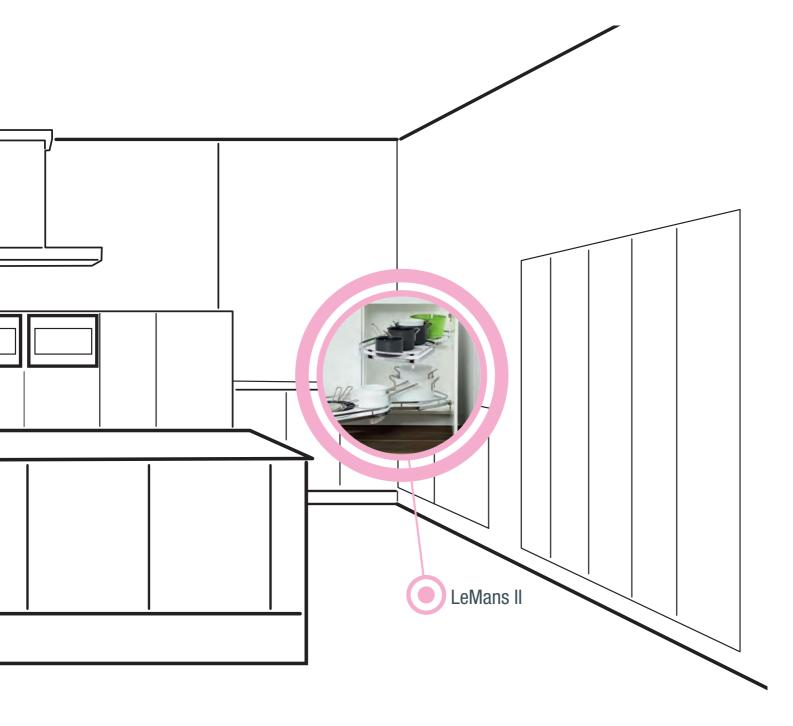


Your Benefit:

- Full access to all the contents by turning the trays.
- No need to clear away front items to reach items at the back.
- Excellent overview of all the contents.
- Well-organized thanks to a
 - perfect overview.



JJ KESSEBÖHMER CORNER CABINETS



Thanks to Kesseböhmer, corner units have taken a turn for the better. They are now firmly established as classic storage areas in a kitchen plan. A corner unit is the ideal place to store pots and pans, mixers and other kitchen equipment. And development engineers have come up with a lot of alternatives to the classic corner carousel.

LeMans II

OPTIMAL FUNCTIONALITY FOR FASCINATING EASE OF USE



CLEVER





LeMans offers up to

more storage area than a base unit with pull-out drawers next to the blind corner!

KESSEBÖHMER CORNER CABINETS



WHY USING THE CORNER IS ALWAYS BETTER THAN LEAVING A BLIND CORNER

In addition, the clever design of the trays is an ideal fit for pots and pans, so that the actual, usable space increases by up to 70 %.

Customer demo: put as many pots and pans into a drawer/LeMans tray as will fit comfortably side-by-side (do not stack). Note: contents can even extend beyond the railing of a LeMans adding to space savings and flexibility. Use of the available space is clearly better and more efficient in a LeMans.



 \rightarrow Up to 70 % more storage space in a LeMans

60 📕 61

LeMans II – SWINGS THE CONTENTS OUT IN FRONT

- 🖪 KESSEBÖHMER –

ClickFixx for ultra-easy, errorproof assembly With the door opened only 85°, the trays will run out completely



Newly designed fitting with height-adjustable trays



Where is the connection between the Le Mans racetrack and Kesseböhmer's LeMans intelligent corner unit solution? It is their instantly recognisable shape and function. Efficiency, innovation and high emotional content are always in the foreground. With Kesseböhmer's LeMans II, the success story surges ahead with new features and innovations. The intelligent corner unit system is setting new standards with new engineering quality and fascinating movement sequences.



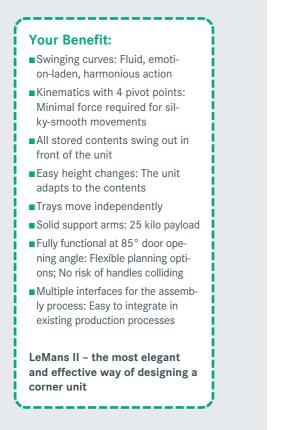


UP TO 50KG LOAD CAPACITY

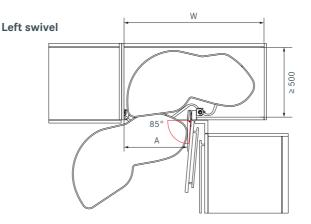


LeMans is an extremely robust storage system with a load capacity of up to 25kg per tray. Damped self-closing means whisper-quiet closing even fully loaded. The patented 4-arm articulation system swings the trays out of the cabinet in a smooth and fluid movement. Users select tray heights to suit their needs and cut out wasted space. With optimal access at all times, LeMans makes perfect use of corner space!

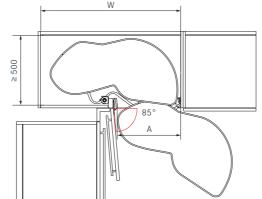








Right swivel





LeMans II

Set consisting of:

Part 1

Frame LEFT swivel

Inside cabinet width (mm)	Tray size (mm)	Colour gallery/bottom	Art. No.
800	450	Chrome/Ice White Anthracite/Anthracite	260571 0005 260575 9846
960	600	Chrome/Ice White Anthracite/Anthracite	260573 0005 260576 9846

Frame RIGHT swivel

Inside cabinet width (mm)	Tray size (mm)	Colour gallery/bottom	Art. No.
800	450	Chrome/Ice White Anthracite/Anthracite	260570 0005 260574 9846
960	600	Chrome/Ice White Anthracite/Anthracite	260572 0005 260577 9846

Inside cabinet height ≥600 mm

Part 2

Tray set ARENA style 2 trays

Part 3 LeMans II Axle, height adjustable 600-750 mm with damper SoftStoppPlus

LeMans II Highboard (see photo on the opposite side)

2 sets of LeMans II are required per cabinet!

Additionally required: LeMans II Axle for highboard 1250 mm with damper SoftStoppPlus



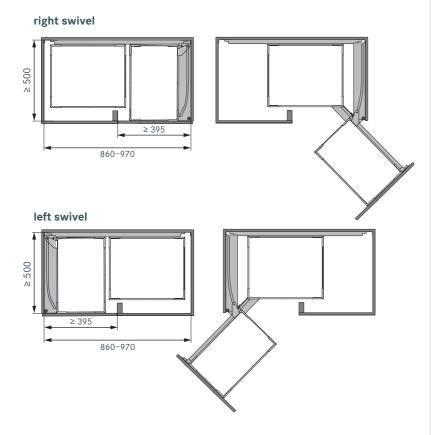


MagicCorner – A BRILLIANT SOLUTION FOR CORNER SPACE

The name says it all. Although this has less to do with magic than with cleverness and technical refinement!

MagicCorner is capable of housing two complete cabinet equipments beside each other in only one corner cabinet.

With one movement, the intelligent sliding technology simultaneously drives the front and the pullout rack into the users viewing and access area. As one would expect of Kesseböhmer, this occurs in a flowing, silent train of motion. Closing even nearly functions by itself. A small push is sufficient – then SoftSTOPP takes care of closing. Quiet and smooth.



Your Benefit:

- Amazing technology: The opening movement brings the front section of the unit out in front of the unit, while the back section moves forward for optimal access and ergonomics
- Rectangular trays for rectangular cabinets: very good use of space
- ClickFixx toolless assembly and simple adjustment

MagicCorner – wizardry for your corner cupboard

Tray Set ARENA style

Gallery bright chrome, bottom ice white with anti-slip coating

Frame Sets ARENA style all components in brilliant white

number of trays	set no.	Alignment	set no.
2+2	2604000005	right swivel	2604019966
dimensions of trays (mm)		left swivel	2604029966
frontside:	295x470x75		
backside:	390x470x75		

Frame sets components complete with pull-out Incl. damping system SoftSTOPP. Inside cabinet hieght min. 540 mm Set components complete with mounting template Max. load capacity per rear shelf = 9 kg Max. load capacity per front shelf = 7 kg







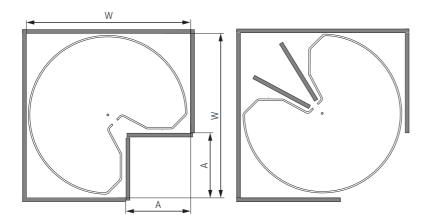


REVO 90°: USER-FRIENDLY CORNER UNIT SOLUTION WHERE FRONT PANELS TURN WITH THE CAROUSEL

KESSEBÖHMER -

Mechanically this system is engineered to ensure a totally controlled movement sequence – the doors fold gently away, the carousel rotates smoothly, the doors close automatically. With rotational damping and REVOfit, it is a pleasure to watch. With REVOfit, the closing speed can be adjusted quickly and toollessly. Steplessly adjustable trays let users make good use of the storage space.





Cabinet Dimension	
(mm)	900
W	≥ 850
Α	321-339

REVO 90

Set consisting of:

Part 1 Frame

Inside cabinet	Cabinet	Colour	Art. No.
width (mm)	width (mm)	gallery/bottom	
900	932	Chrome/Ice White	260566 0005

Inside cabinet height ≥600 mm

Part 2 Tray set ARENA style 2 trays

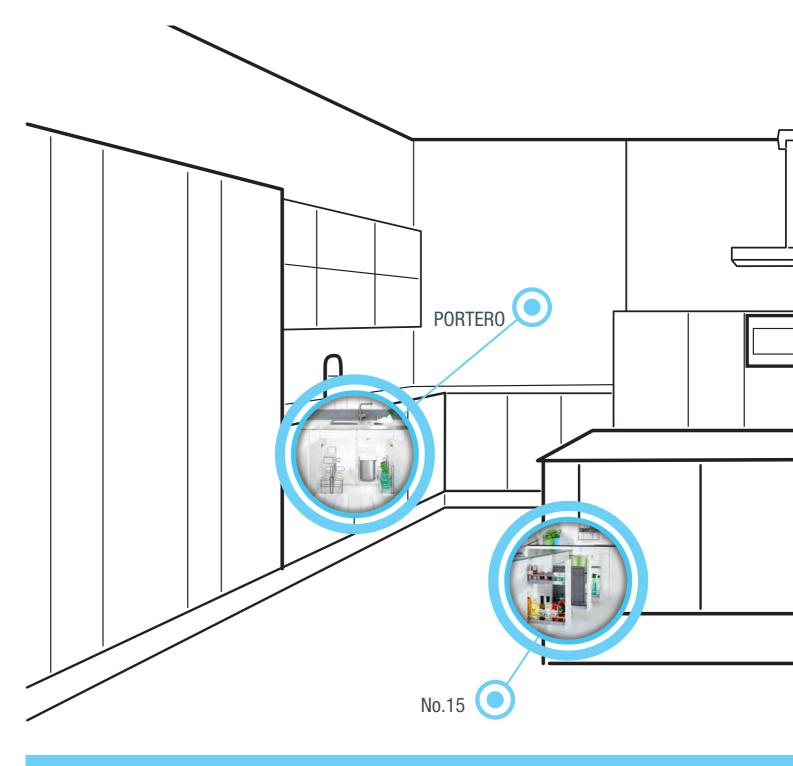
Damping system SoftStoppPlus, adjustable closing speed.

Your Benefit:

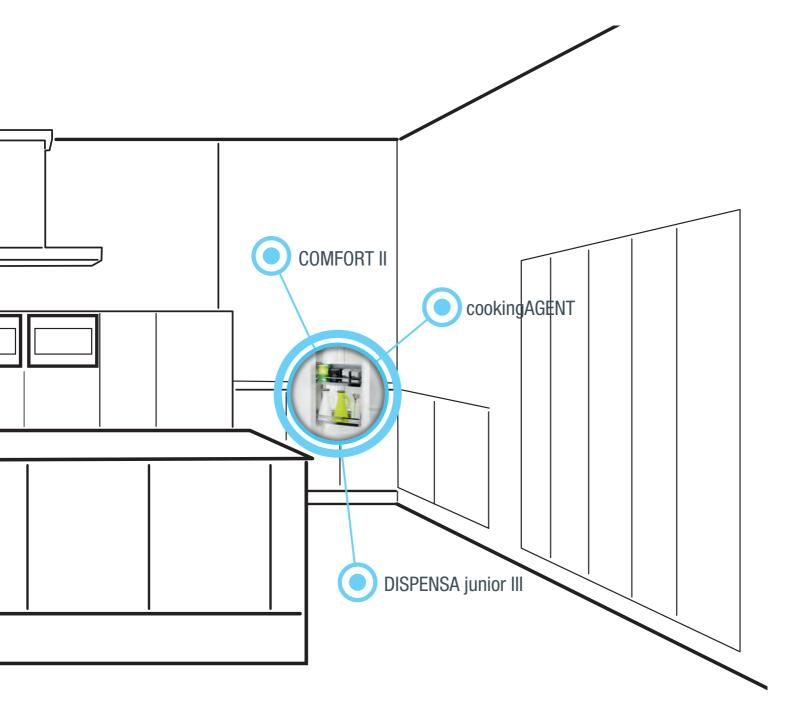
- The front panel slides into thecupboard as it opens
- Stepless tray height changes: Optimal use of space – ideal for tall pots and kitchen machines
- Closing speed can be customised at any time
- Simplifies planning, assembly and logistics
- Combines mature technology with innovative details
- Transparency thanks to rotating trays

REVO 90° – round solution for square corners





JJ KESSEBÖHMER BASE CABINETS



To make intelligent use of the whole width of a kitchen, you need a fitting that moves the stored items out in front of the cabinet – so that you have a clear view and easy access. Regardless of whether you want to store cleaning agents, a mixer, or a pressure cooker, the most practical solutions are content-specific pull-outs. They make best use of the available space and guarantee easy access.





No.15 USE THE NARROWEST NICHES

KESSEBÖHMER

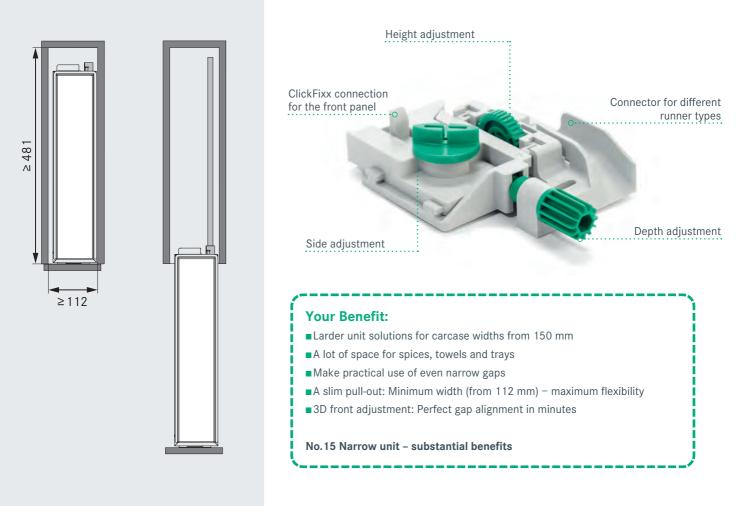


fit in everywhere. With its Kesseböhmer pullouts, the No.15 cabinet is much more than just a welcome filler. When placed by

Good

ideas

the oven, the No.15 pullouts are the convenient solution for spices or the indispensable towel. The high quality chrome equipment lends even these smallest cabinets in the kitchen that special touch of elegance.





Set consisting of:

Part 1 Frame

Inside cabinet	Cabinet	Colour	Art. No.
width (mm)	width (mm)	gallery/bottom	
112	150	Chrome/Ice White Anthracite/Anthracite	233461 0005 233461 9846

Inside cabinet height ≥540 mm

No.15 - Towel pull-out style

Set consisting of:

Part 1 Frame

Inside cabinet	Cabinet	Colour	Art. No.
width (mm)	width (mm)	gallery/bottom	
112	150	Chrome/Ice White Anthracite/Anthracite	233461 0005 233461 9846

Inside cabinet height ≥590 mm







The high quality chrome equipment lends even these smallest cabinets in the kitchen that special touch of elegance.





COMFORT II – THE SPECIALIST IN GREAT TASTE

— 🖪 KESSEBÖHMER –

Ultra-easy ClickFixx connection between frame and runner, simple 3D fine adjustment for the front panel, absolutely smooth action, efficient use of space thanks to height-adjustable trays – that's the COMFORT II.

The compact 30-cm base unit pull-out lets users fill every centimetre and customise the pull-out to suit their special requirements. The COMFORT II is ideal for storing cooking ingredients; it provides an amazing amount of storage space plus a clear view of all the contents. The pull-out glides softly and smoothly out in front of the cabinet. Everything needed for a great meal is instantly ready to hand. Kesseböhmer has added the option of a Utility Tray to its triedand-tested COMFORT II pull-out. The Utility Tray is the perfect add-on for the COMFORT concept. The Utility Tray is made of a single piece of shaped, powder-coated metal. It was designed to be as deep as possible, but still allow a clear view and easy access to vinegars and oils and other items stored in the lower

trays. It offers an amazing amount of storage space to take a lot of container jars. It's surprising how much space there is in the pull-out and how flexibly it can be used.



YOUR ARRAY OF SPICES AT A GLANCE

— 🖪 KESSEBÖHMER -



Creative cooks produce masterpieces in the kitchen, but cooking is only stress-free if all the ingredients are ready to hand. Inspired and expert use of herbs and spices rounds off a perfect dish. So why not store spice jars close to the hob? In a COMFORT II, they'll be in clear view and easy to get at, along with the vinegars, oils, mustard, sherry and sauces?

Like the familiar COMFORT trays, the new Utility Tray is simply dropped into place on the COMFORT frame. So cooks can organise the COMFORT II just as they please.



Comfort II · 2-tier

Inside cabinet width (mm)	Cabinet width (mm)	Colour gallery/bottom	Allignment	Art. No.
193	250	Chrome/Ice White	left right	260816 0005 260817 0005
		Anthracite/Anthracite	left right	260822 9846 260823 0005
261	300	Chrome/Ice White	left right	260820 0005 260821 0005

Inside cabinet height ≥590 mm

Comfort II · 3-tier

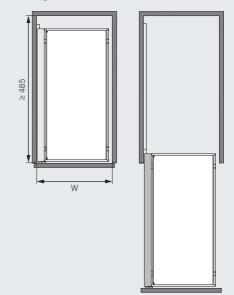
Inside cabinet width (mm)	Cabinet width (mm)	Colour gallery/bottom	Allignment	Art. No.
193	250	Chrome/Ice White	left right	260814 0005 260818 0005
261	300	Chrome/Ice White	left right	260815 0005 260819 0005

Inside cabinet height ≥686 mm

Utility Tray	Dimensions (mm)	Art. No.
	BxDxH	
	79 x 133 x 76	
	Space: 476 x 103	
Utility Tray Anthracite Utility Tray Ice white		015277 9846 015277 9966



Right version shown









DISPENSA JUNIOR SLIM

SMALL. STRONG. CLEVER.

The Junior slim in the Dispensa range is a master of small recesses.

Starting from a width of just 200 mm, this modern base unit pull-out provides a perfect view of the stored goods and access from either side. The outstanding stability comes from the centrally guided fitting. Even in the smallest units, individuality is a priority.

Which is why the Dispensa junior slim comes with lots of planning freedom with all the ARENA tray variations. The "everything at your fingertips" effect is rounded off intelligently by the modular YouboXx fittings.

This is orderliness without searching

DISPENSA junior slim

Set consisting of:

Part 1

Frame

Inside cabinet height 640-728 mm

Part 2

Tray set ARENA style · 2-tier 2 shelves

Youbox_x Set 1 (optional)

Consisting of:

2 boxes (1.0 L)

2 boxes (2.0 L) 1 slotted knife block

2 traverse rails

1 box (2.1 L)

2 lids

Inside cabinet	Cabinet	Colour	Art. No.
width (mm)	width (mm)	gallery/bottom	
162	200	Anthracite/Anthracite	260633 9846
262	300	Anthracite/Anthracite	260634 9846
362	400	Anthracite/Anthracite	260635 9846

WxDxH

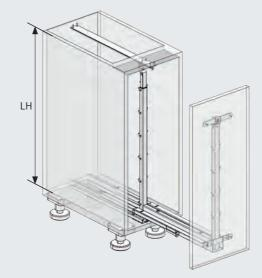
WxDxH

115 x 150 x 95

115 x 300 x 95

115 x 150 x 95

115 x 300 x 95 115 x 150 x 195



-	-17	5	



2 boxes (2.1 L) 2 lids

Lid and divider elements white.

Lid and divider elements white.

Youbox_x Set 3 (optional)

1 divider, large

Consisting of:

2 boxes (1.0 L)

2 traverse rails

005275 9966

005273 9966

Youbox_x Set 5 (optional)

Consisting of: 1 chopping board holder 2 boxes (1.0 L) 1 box (2.1 L) 2 boxes (2.0 L) 1 slotted knife block 2 lids 2 traverse rails

WxDxH 115 x 150 x 95 115 x 300 x 95 115 x 150 x 195

005277 9966



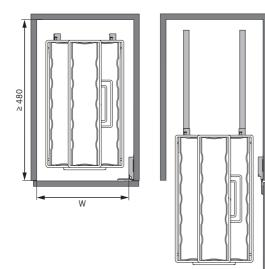
Lid and divider elements white.

PORTERO WITH PRACTICAL CARRY BASKET

All cleaning agents in one pull-out. The top basket swings aside for better access to lower baskets. Special feature: the integrated 'service station' that can be lifted out and taken along. Choice of three sizes. The plastic base trays are dishwasher safe and can be removed

for cleaning.

11



PORTERO Set I

All components bright chrome/silver

inside cabinet	cabinet		
height (mm)	width (mm)	baskets	set no.
≥ 400	200	1	2611000005

Your Benefit:

- All cleaning agents in a lift-out basket in a pull-out unit
- Top tray swivels aside
- Lift-out service station
- Removable washing-machine-safe plastic trays

PORTERO – makes cleaning that much easier!



PORTERO Set II

All components bright chrome/silver

inside cabinet	cabinet		
height (mm)	width (mm)	baskets	set no.
≥ 400	300	2	2611010005

1 portable basket and 1 basket without handle



PORTERO Set III

All components bright chrome/silver

nside cabinet	cabinet		
height (mm)	width (mm)	baskets	set no.
≥ 511	300	3	2611020005

1 portable basket, 1 basket without handle and 1 swivel basket

Set components complete with system base, dividers and drilling template.







WELL-ORGANISED FOR GOOD COOKING: cookingAGENT.

KESSEBÖHMER

It's the modular design that makes a cookingAGENT so versatile and flexible. Users choose the elements they want – and how to organise them. cookingAGENT has space for everything – spices, oils and sauces, chopping boards, knives, even plates and bowls. It's every cook's dream – everything you need is right where you need it as you cook. cookingAGENT is a true full-extension pull-out that moves all the contents completely out in front of the cabinet. What could be better?

nterior innovation award

Winner

Streamlined wire surround, one-piece base

Modular design. Arrange and change elements.

All plastic elements dishwasher safe and detachable for easy cleaning.





cookingAGENT Set consists of:

- 1 system carrier for bottom mounting
- 3 lift-out metal baskets
- 5 lift-out plastic containers
- 1 handle (for inside pull-out)
- 8 dividers
- 1 accessory bag mounting plate
- 1 accessory bag front connectors
- (for pull-out front panel)

Pull-out, bottom-mounted

Dimensions (mm)

Art. No.

BxDxH 260 x 489 x 625 **0252350102**







https://bit.ly/2rcr2vQ

clever

Clever

REDUCED TO THE MAX

- THE ABILITY TO ORGANIZE -





The kitchen is the culinary centre, but it's not the only part of your home that has to meet escalating demands for design, ergonomics, storage space and functionality. Creating a system that is right for any size of room requires creative flexibility in planning and an innovative look – with functionality and style that is right for any area of your home, even wet rooms.

MiO does it all. It's a system of pull-outs for base units, wardrobes, cabinets and beyond developed by Kesseböhmer that successfully blends contemporary design with optimal functionality. Modularity lets you configure custom pull-out solutions to optimize your storage.

It lets you make optimal use of your storage space, with effortless pull-out action, fantastic design and the latest technology – Designed in Germany.

FEATURES & BENEFITS:

- For carcase widths 400 to 900 mm
- High-end look with glass panorama sides as standard
- Modular organization systems for plateware, cookware and cutlery
- Organizable storage for kitchens, bathrooms and living areas
- Easy to clean and care for
- Choice of widths and heights for versatile solutions
- Modern runner technology with easy, effortless action
- balancePRO to compensate for cabinet tolerances



Mio Applications Individual, versatile and variable.

MIO APPLICATIONS

CUSTOMIZE YOUR STORAGE SPACE

Freely combinable with MiO interior and organization pullouts.

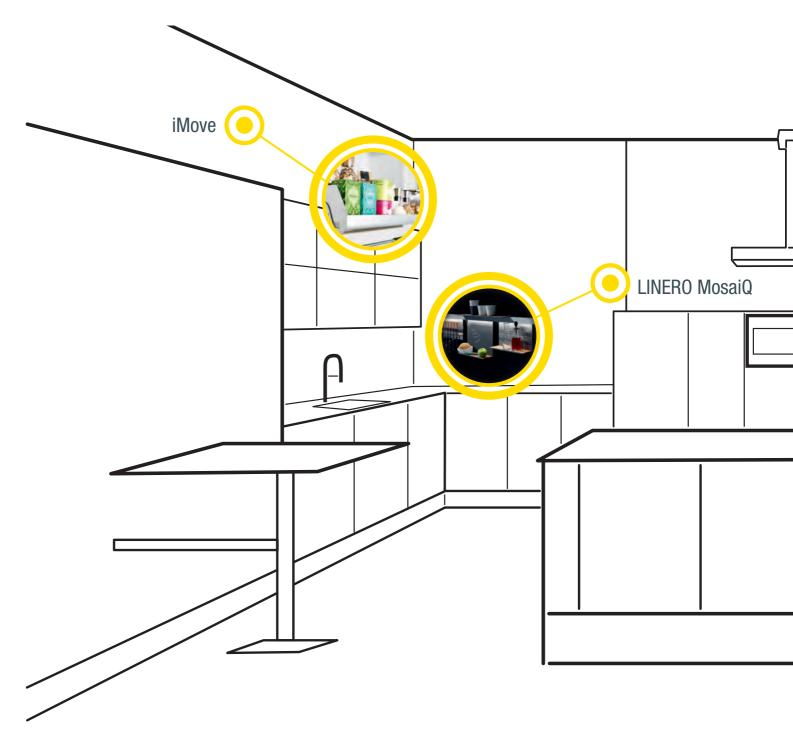
Individually compiled organization pullout for optimum dishes storage.

High-end look with glass panorama front and sides as standard.

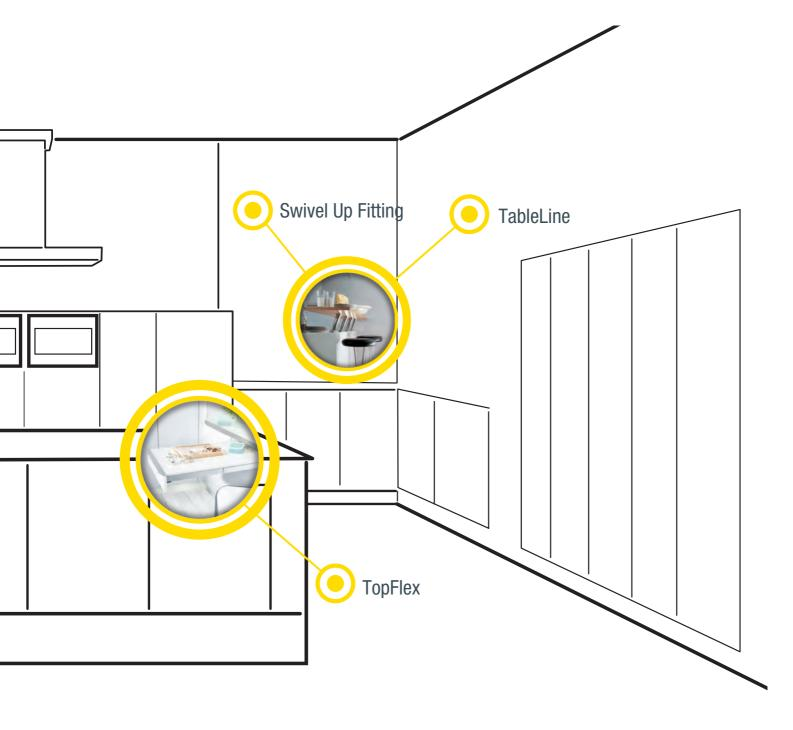








JJ KESSEBÖHMER ACCESSORIES & SI



Totally practical! Who would not want to cook like a professional? A well-equipped, professional looking kitchen is a step in the right direction. It should combine practicality with stylish design.

PECIALS

iMove INTELLIGENT MOVEMENT

– 🖪 KESSEBÖHMER –

<image>

The iMove fills a gap in the market and its potential for success is based on the law of supply and demand. Before starting development on the iMove, we commissioned extensive research on how people use wall units. The results were clear.

What most people store in their wall units is

- 1. Crockery and glasses
- 2. Food, including oils, spices, nibbles and treats.

The iMove was purpose-designed for perfect storage of these

two categories. The basic idea is to split storage functionality between the fixed bottom shelf and the mobile iMove upper shelves. It makes sense to store heavy stacks of plates, for example, on the lower shelf of a wall unit and store the lighter food items, like packets of cereal, at the top in the iMove. It's a logical arrangement and both sorts of items are easy to reach.





iMove · Single Tray

Installation situation

Dimensions (mm)		Hinged door	FREEfold
Hinge protrusion	< 25	> 25	-
Installation height, hinge	65	65	_
Installation depth, iMove	57	57	82
Installation height, iMove * Carcase heights vary with the individ	25 ual installation situations.	80	25
Clear inside depth, carcase	270	270	295
Minimum height, carcase*	520	580	650

iMove set single tray Including fixings: 8 x wood screws 4.5 x 50 mm 1 x drilling template including side cover caps

Carcase width (mm)	Clear inside width (mm)	Dimensions B x D x H (mm)	Colour	Art. no.
600	562-568	565 x 267 x 380	Silver	235202 0102
			Anthracite	021702 9846

SoftSTOPP



900	862-868	865 x 267 x 380	Anthracite	021706 9846

iMove · Double Tray

Installation situation

Dimensions (mm)		Hinged door	FREEfold
Hinge protrusion	< 25	> 25	-
Installation height, hinge	65	65	-
Installation depth, iMove	57	57	82
Installation height, iMove * Carcase heights vary with the individ	25 ual installation situations.	80	25
Clear inside depth, carcase	270	270	295
Minimum height, carcase*	710	770	710

iMove set double tray

Including fixings: 8 x wood screws 4.5 x 50 mm 1 x drilling template

including side cover caps



Carcase	Clear inside	Dimensions (mm)	Art. no.
width (mm)	carcase width (mm)	B x D x H	
600	562-568	565 x 267 x 565	2352030102







LINERO MosaiQ VERSATILE, VARIABLE, EYE-CATCHING DESIGN

KESSEBÖHMER –



nterior innovation award

Winner

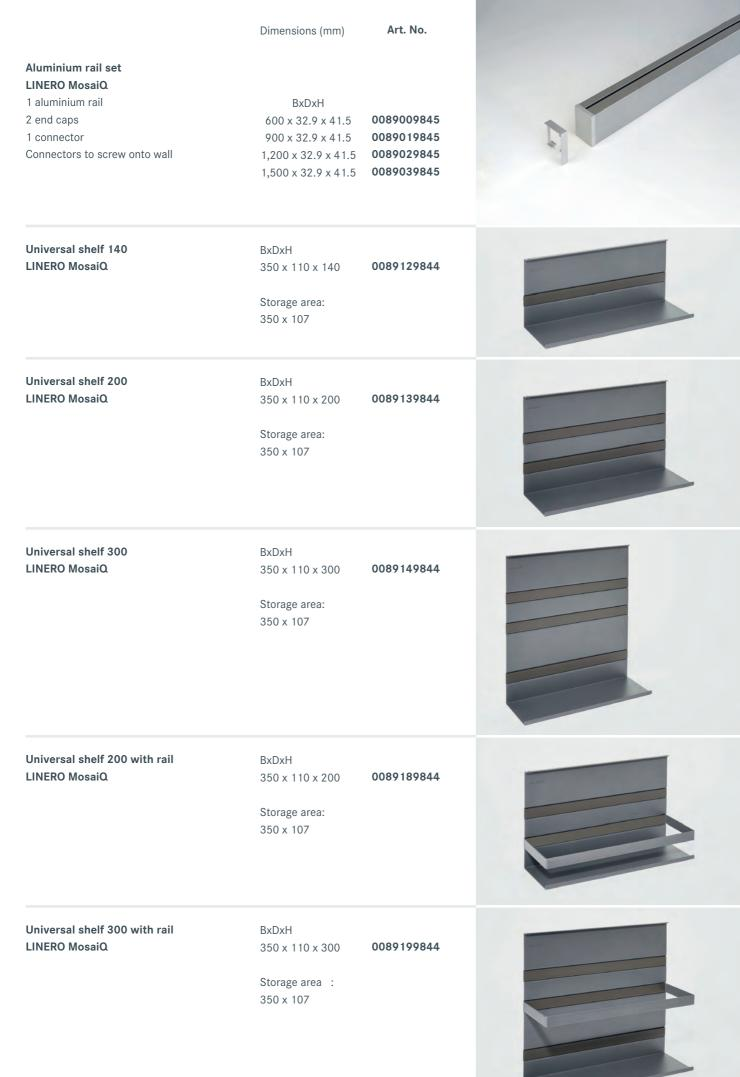




LINERO MosaiQ is flexible and versatile, offering users a huge choice for configuring the space between the worktop and the wall units. The multi-functional, anodised aluminium rail can be either screwed or glued to the wall, making it ideal for glass splashbacks too. Used as a light strip, it casts a warm-toned, indirect light over the attached elements.

The MosaiQ shelf elements are hung on below the rail or clipped on above it. The shelf elements come in a choice of three heights and two widths. Horizontal strips on the shelf elements accentuate the design. The three sophisticated grey tones of the matt, tactile coating were chosen in consultation with experts at a well-known design institute. Functional elements include various hooks and single and double roll holders. There is also a specially designed knife block and holders with an angled bases, for example, to take a pot of herbs. LINERO MosaiQ has been launched with ten core applications which users can mix and match as they please. It's the perfect way to make the most of the midway space in kitchens and bathrooms. LINERO MosaiQ elements and LINERO 2000 elements are compatible when they are attached below the rail.







Art. No.

Dimensions (mm)

	0089279844	BxDxH 350 x 110 x 300 Storage area: 350 x 107	Memo board 300 LINERO MosaiQ Magnetic blackboard (glass surface with shelf, holds magnets, wi- pe-clean)
5	0089089844	BxDxH 350 x 155 x 120	Paper roll holder LINERO MosaiQ for kitchen paper rolls up to 295 mm wide
	0089099844	BxDxH 350 x 110 x 300	ROLLINERO foil roll holder for clingfilm and foil rolls up to 330 mm wide
	0089069844	BxDxH 350 x 45 x 200	Magnetic knife block LINERO MosaiQ Finish: Plastic, black/grey
	0089109003	BxDxH 135 x 135 x 156	Container/herb pot LINERO MosaiQ incl. removable dividers Material: ABS, UV-resistant, food safe and dishwasher safe
	0089119003	BxDxH 116 x 115 x 56	Shallow dish LINERO MosaiQ Material: ABS, UV-resistant, food safe and dishwasher safe




	Dimensions (mm)	Art. No.	
Top-mounted towel rail LINERO MosaiQ insert from above	BxDxH 350 x 77 x 10	0089209844	
Towel rail LINERO MosaiQ insert from below	BxDxH . 350 x 77 x 46	0089219844	
Double hook LINERO MosaiQ	BxDxH 85 x 44 x 38	0089229844	
Hook strip LINERO MosaiQ	BxDxH 250 x 44 x 38	0089239844	
Top-mounted shelf 235 LINERO MosaiQ insert from above	BxDxH 235 x 107 x 8	0089249844	
Top-mounted shelf 350 LINERO MosaiQ insert from above	BxDxH 350 x 107 x 8	0089259844	
Top-mounted shelf 585 LINERO MosaiQ insert from above	BxDxH 585 x 107 x 8	0089269844	
Shelf insert, smoked glass LINERO MosaiQ Available in a choice of widths to fit shelf elements	BxDxH 235 x 106.5 x 4 350 x 106.5 x 4 585 x 106.5 x 4	0089310000 0089320000 0089330000	



FineLine LiniQ Perfection is in the detail










Light oak 0369



Nordic ash 0378







Javan ash 0379

Practical and sophisticated FLEXIBLE DIVIDING

- 🖪 KESSEBÖHMER —

THE NEW "FINELINE LINIQ" FITTING SYSTEM WAS DEVELO-PED WITH THE AIM OF REDUCING COMPLEXITY AS MUCH AS POSSIBLE.

The kits, preconfigured as sets for the interior fitting out of pullouts and drawers, are presented in three colours: light oak, Nordic ash and Javan ash.

There are benefits to this system for logistics and for presentation, both resulting from the reduction in different versions. Thanks to the homogenous and consistent look, there is no irritating colour contrast showing through from the base of the drawer. The sets can be used either for chamfered drawer frames or for straight-edged frames.

CUTLERY INSERTS

F	Art. no. 009200 0369 009200 0378 009200 0379	Dimensions (mm) WxDxH 150 x 472 x 43	FineLine LiniQ multifunctional insert For 300 mm cabinet width
For 300 mm cabinet width			Colour code: Light oak 0369 Nordic ash 0378 Javan ash 0379
For 400-450 mm cabinet width	009201 0369 009201 0378 009201 0379	WxDxH 260-460* x 472 x 43 *min. max. clear inside drawer width	Cutlery insert FineLine LiniQ For 400-450 mm cabinet width Colour code: Light oak 0369 Nordic ash 0378 Javan ash 0379
For 500-600 mm cabinet width	009202 0369 009202 0378 009202 0379	WxDxH 385-610* x 472 x 43 *min. max. clear inside drawer width	Cutlery insert incl. multifunctional insert FineLine LiniQ For 500-600 mm cabinet width Colour code: Light oak 0369 Nordic ash 0378 Javan ash 0379
FFFFFFFFFFFFFFFFFFFFFFFFFFFFFFFFFFFFFF	009203 0369 009203 0378 009203 0379	WxDxH 580-935* x 472 x 43 *min. max. clear inside drawer width	Cutlery insertincl. multifunctional insertsFineLine LiniQFor 800-900 mm cabinet widthColour code:Light oak0369Nordic ash0378Javan ash0379
FFFFFFFFFFFFFFFFFFFFFFFFFFFFFFFFFFFFFF	009204 0369 009204 0378 009204 0379	WxDxH 900-1250* x 472 x 43 *min. max. clear inside drawer width	Cutlery insertincl. multifunctional insertsFineLine LiniQFor 1000-1200 mm cabinet widthColour code:Light oak0369Nordic ash0378Javan ash0379
 F = options for inserting functional elements KESSEBÖHMER ACCESSORIES & SPECIAL 	_S		le for all conventional drawer systems with an st 472 mm. For the Grass Nova pro an additional m is required.

🔳 🔲 📕 📕 📕 KESSEBÖHMER ACCESSORIES & SPECIALS

MULTIFUNCTIONAL INSERTS



F = options for inserting functional elements

Example: 009204 0378 (cutlery insert 1000-1200 mm width)

	Dimensions (mm)	Art. no.	
Cross-shaped divider	WxDxH		
FineLine LiniQ	137 x 472 x 37.5	009205 0369	
suitable for the multifunctional insert		009205 0378 009205 0379	
Colour code: Light oak 0369 Nordic ash 0378 Javan ash 0379			
Spice insert, slanted	WxDxH		
FineLine LiniQ	137 x 472 x 26	009168 0369	
3-level,		009168 0378	
suitable for the multifunctional insert		009168 0379	
Colour code:			
Light oak 0369			
Nordic ash 0378 Javan ash 0379			
Knife block	WxDxH		
FineLine LiniQ	137 x 472 x 26	009169 0369	
suitable for the multifunctional insert		009169 0378 009169 0379	
Colour code:			
Light oak 0369 Nordic ash 0378			
Javan ash 0379			
Foil dispenser	WxDxH		
FineLine LiniQ	137 x 472 x 45	009210 0369	
with two aluminium lids suitable		009210 0378	
for the multifunctional insert		009210 0379	
Colour code:			
Light oak 0369 Nordic ash 0378			
Javan ash 0379			108 - 109

DEPTH EXTENDERS

Art. no.	Dimensions (mm)	
009208 0369 009208 0378 009208 0379	WxDxH 600 x 7 x 49	Filler piece (depth extender) for GRASS Nova pro up to cabinet width 600 mm
009209 0369 009209 0378 009209 0379	1200 x 7 x 49	up to cabinet width 1200 mm Colour code: Light oak 0369 Nordic ash 0378 Javan ash 0379



Art. no.	Dimensions (mm)	Depth exte FineLine Lin	
009206 0369 009206 0378 009206 0379	WxDxH 600 x 150 x 49		depths > 500 mm vidths up to 600 mm
009207 0369 009207 0378 009207 0379	1200 x 150 x 49	for drawer w Colour code: Light oak Nordic ash Javan ash	vidths up to 1200 mm 0369 0378 0379

PULL-OUT DIVIDERS

Wooden box with grip holesFineLine LiniQColour code:Light oak0369Nordic ash0378Javan ash0379	Dimensions (mm) WxDxH 236 x 472 x 120	Art. no. 009171 0369 009171 0378 009171 0379	
Wooden box, square, with grip holes FineLine LiniQ (Note: 2 square wooden boxes equal the depth of a normal wooden box) Colour code: Light oak 0369 Nordic ash 0378 Javan ash 0379	WxDxH 236 x 236 x 120	009172 0369 009172 0378 009172 0379	
Metal divider with grip holes FineLine LiniQ For wooden box Colour code: Graphite black 9844	WxDxH 225 x 99 x 102	009195 9844	
Plate rack adjustable Colour code: Light oak 0369 Nordic ash 0378 Javan ash 0379	WxDxH 340 x 180 x 191	009197 0369 009197 0378 009197 0379	



This range is suitable for front pull-outs! Because of their partially reduced inside depth, inside pull-outs must be considered separately.







Swivel Up Fitting all components in white

installation height

[mm] ≥	for any width	
	set no.	
444	0053009010	

usable height: 280 mm swivel depth: 425 mm Max. load capacity: 8 kg





Bathroom Pull-out, solid metal towel rail

length [mm]	2-tier	
	set no.	
370	0050650005	

Pull-out bright chrome, with cover



EXTRA WORKING SPACE ON CALL: TopFlex.

KESSEBÖHMER —

Tucked neatly away behind a drawer front, this sturdy, cantilevered pull-out table is ready to use whenever you need the extra working space. The two worktop sections pull outwards and upwards to create a highly practical table. And it disappears back into the base unit within seconds.

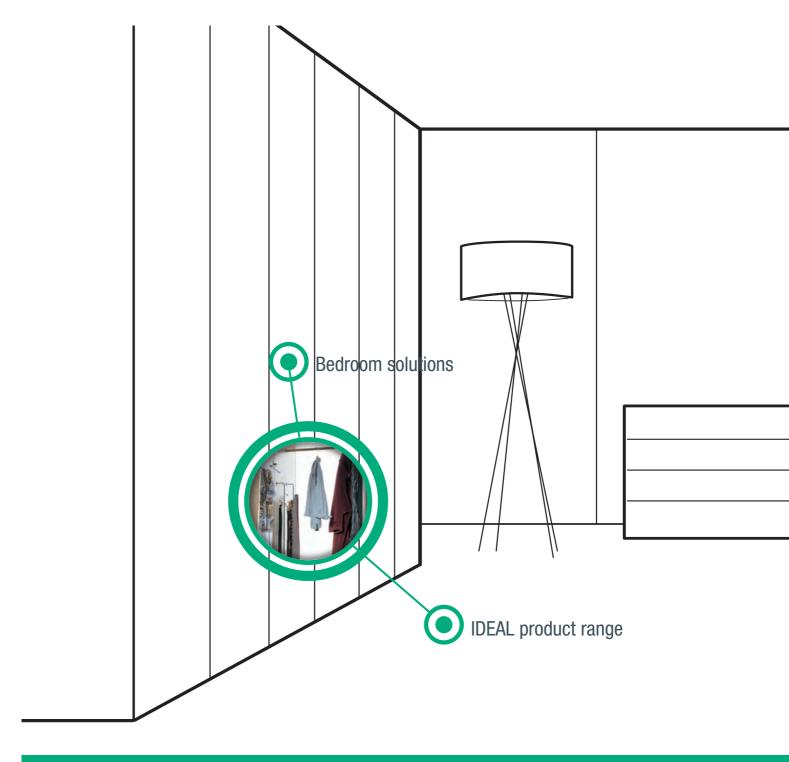
Worktop extension fitting TopFlex

		0	
extended length (mn	1)		cabinet width (W)
			450-900 mm
			Art. No.
810			2313250102

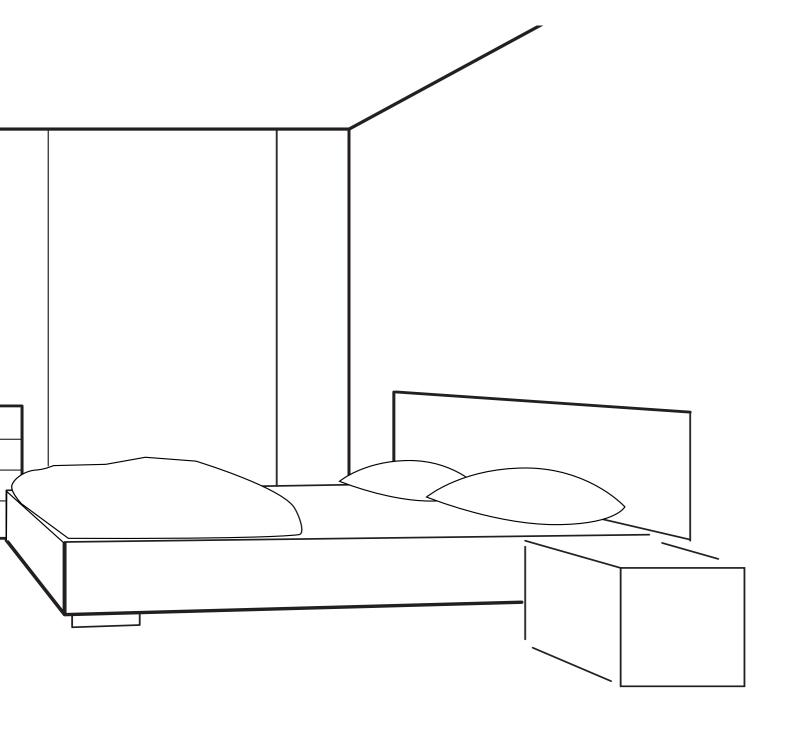
Set components complete, excluding table panels cantilevered Max. load capacity: 30 kg

- Applicable for inside cabinet width of 450-900 mm

- Inside cabinet depth = minimum 500 mm



JJ KESSEBÖHMER WARDROBE ACCES



The system that saves space, and makes for good organisation and quick access. Exclusive design and quality manufacturing!

SORIES



IDEAL pull-out basket

IDEAL pull-out tie rack

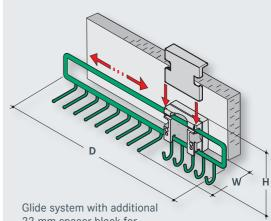
IDEAL pull-out trouser holder

IDEAL product range: FUNCTIONAL WARDROBE SYSTEMS.

KESSEBÖHMER

Storage solutions:

Combination of fittings from the IDEAL product range



22 mm spacer block for installation on the hinged side.

Dimensions	(mm)	Art.	No.
------------	------	------	-----

Basket pull-out IDEAL incl. glider and connector

WxDxH 160 x 455 x 98 **0049600005**

for right and left installation

Tie and belt pull-out IDEAL incl. glider and connector

WxDxH 74 x 455 x 118

55 x 118 **2335000005**


for right and left installation


Tie pull-out IDEAL incl. glider and connector

for right and left installation

WxDxH 74 x 455 x 87


2334990005





Trousers pull-out IDEAL incl. glider and connector

WxDxH 222 x 455 x 72 **0049610005**



for right and left installation





Swivel trouser holder for seven pairs of trousers

Trouser holder with movable anti-slip elements

WxDxH 430 x 430 x 75

0050110005





Trouser pull-out for ten pairs of trousers

Trouser pull-out

for ten trousers with push-aside anti-slip elements for right and left installation

Dimensions (mm)

Art. No.

WxDxH 465 x 480 x 100

0049900005



Hook rail fix to side panel, with 5 hooks

Dimensions (mm) Art. No.

WxDxH 350 x 43 x 49 **0010780005**





MiO Wardrobe

PRESENTS YOUR CLOTHES PERFECTLY





MiO presents your clothes perfectly. The panorama glass not only enhances the aesthetics, but also makes it convenient to find the right garment in a jiffy.

The ultra-narrow sides make optimum use of the space and the floating glass prevents dirt and keep the clothes clean.

Aesthetically yours, MiO







YouK

NEW PERSPECTIVES

🖪 KESSEBÖHMER –



YouK

NEW PERSPECTIVES

- 🖪 KESSEBÖHMER -



YouK CONTEMPORARY DESIGN WITH FRESH TRANSPARENCY

– 🖪 KESSEBÖHMER ——

CONTEMPORARY LADDER FRAME DESIGN

YouK reflects on the bare essentials with its simplicity.

SIMPLY COHERENT GRIDS

For more assured planning and installation

UNIFORM APPEARANCE

Thanks to the welded frame connection, there are no intrusive connections and dividing lines in the vertical appearance.

EXTREMELY EASY ASSEMBLY


YouK is quickly assembled in just a few steps without any complicated technology.

CAN BE USED IN ANY LIVING ROOM/SPACE

Ideal thanks to the individual choice of shelves.

HIGHLY SCRATCH-RESISTANT

The finish always stays brand new because of the high Teflon content in the surface finish.

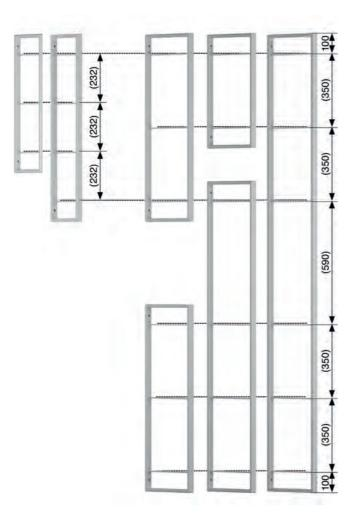


COSINESS IN THE KITCHEN, THE KITCHEN IN THE LIVING ROOM. Rooms merge into a modern living space without borders. The industrial style of the flexible but compelling YouK shelving unit suits this well as it adds functional highlights to any area.

In the kitchen or office, as a wall unit, in the bathroom or as a wardrobe.

Depth: 200 mm

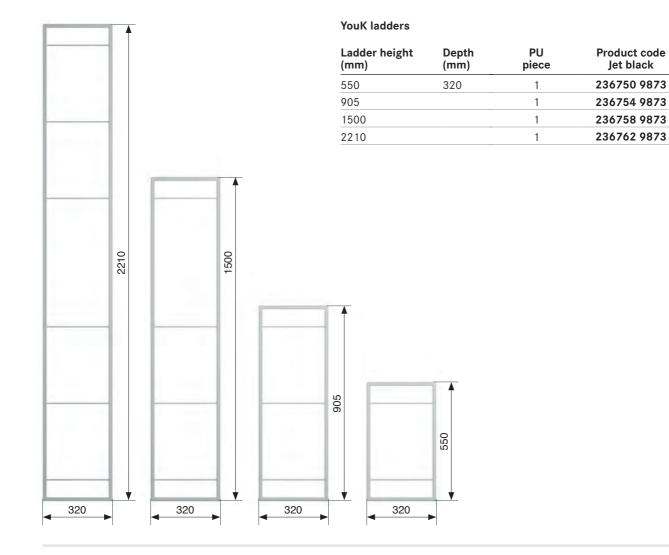
Depth: 320 mm

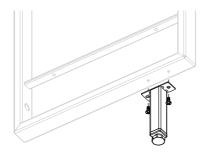


Simple fixture to the wall Simple screw fixture of the shelves Abrasion-resistant surface 15 mm 1 30 mm

THE VARIOUS GRIDS PROVIDE DIFFERENT HEIGHTS TO PLAY AROUND WITH IN COMBINATION WITH THE CUSTOMER'S CHOICE OF SHELVES (NOT INCLUDED) AND SHELF THICKNESSES.

YouK ladders can be placed on the floor or hung on the wall with screws and various different heights can be combined with each other.

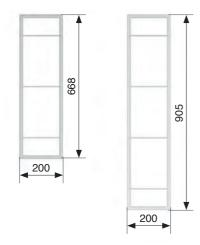




Adjustable foot

Foot height	PU	Product code
(mm)	piece	Jet black
100	1	237023 9873

For ledder depth 320 mm



YouK ladders

Ladder height (mm)	Depth (mm)	PU piece	Product code Jet black
668	200	1	236746 9873
905	200	1	236748 9873

QUALITY – OUR PRODUCTS WORK! OUR WORKMANSHIP IS PRECISE! OUR PRODUCTS ARRIVE RIGHT ON TIME!

KESSEBÖHMER -

The complete process – development, toolmaking, prototyping, manufacturing, finishing and logistics – out of one hand assures reliability and consistent quality for our customers!









ugan InterCert	_
ertificate	
SO 9001	



ISO 14001

KESSEBÖHMER DESIGN, FUNCTION AND OPERATION



0

U



Winner



QUALITY WE FEEL STRONGLY ABOUT OUR PRODUCTS.

We want you to enjoy using them throughout their long service lives. This is why we subject them to exhaustive quality, endurance and safety tests. We achieve high and lasting quality through strict quality manage ment with continuous monitoring and testing. The effective forces, tight manufacturing tolerances and movement distances are all sensor checked. The spring forces generated in the fittings are monitored to ensure that the high-precision movement sequences and dimensional accuracy in the adjustment range are maintained within tight tolerances. Only then are we satisfied and sure that our products will deliver what we have promised.

Our manufacturing processes are certified to demonstrate that we can meet product specifications. We set a high priority on durable, high quality materials and on high precision processing during our manufacturing processes. Samples from each batch are subjected to endurance tests. In addition, we use continuous camera-based process monitoring and maintain high occupational safety standards for our employees.

Our R&D engineers use the most advanced technical design aids and develop products that will be manufactured using the latest process technologies. The highest level of user-friendliness and convenience is a very high priority from the start. It's an ongoing challenge for us to combine outstanding engineering with elegant, aesthetically pleasing design. And we're naturally delighted if this symbiosis wins us awards.





www.kesseboehmer.com www.kesseboehmer.co.in

Kesseboehmer Furniture Fittings Pvt Ltd.

Nishigandha Warehouse | Gat No. 352 | Village Ghotawade | Taluka Mulshi | District Pune - 412115 | India Customer Care Number +91 7719911666 | www.kesseboehmer.co.in